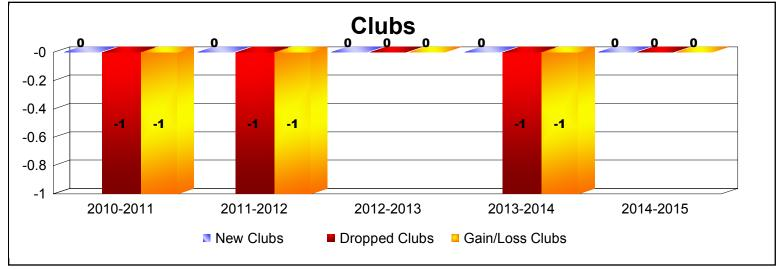
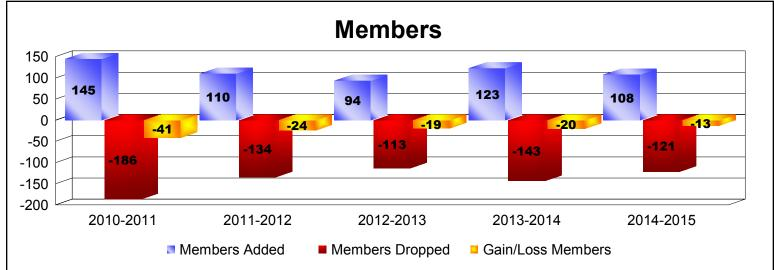
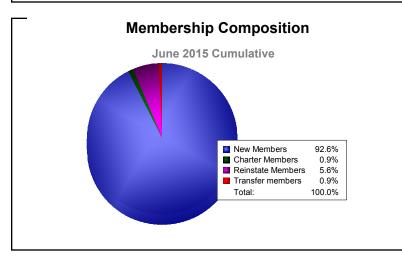
District 20 S

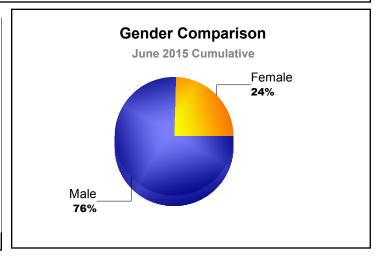
As of June 2015 Cumulative

Year	New Clubs	Dropped Clubs	Gain/ Loss Clubs	New Members	Charter Members	Reinstate Members	Transfer Members	Total Member Added	Total Members Dropped	Gain/ Loss Members
2010-2011	0	-1	-1	98	0	32	15	145	-186	-41
2011-2012	0	-1	-1	101	0	7	2	110	-134	-24
2012-2013	0	0	0	88	0	2	4	94	-113	-19
2013-2014	0	-1	-1	115	0	8	0	123	-143	-20
2014-2015	0	0	0	100	1	6	1	108	-121	-13
Average	0	-1	-1	100	0	11	4	116	-139	-23









MBR0065 Page 1 of 1 7/23/2015 9:07:45AM